SIEMENS

Data sheet 3RW30 27-2BB04



SIRIUS SOFT STARTER, SIZE S0, 32A, 15KW/400V, 40 DEGREES, 200-480V AC, 24V AC/DC, SPRING-LOADED TERMINALS

General technical data			
product brandname	SIRIUS		
 Product equipment Integrated bypass contact 	Yes		
system			
•	Yes		
Product feature Thyristors	165		
Product function			
 Intrinsic device protection 	No		
 motor overload protection 	No		
 Evaluation of thermistor motor protection 	No		
External reset	No		
Adjustable current limitation	No		
Inside-delta circuit	No		
Product component Motor brake output	No		
Equipment marking acc. to DIN EN 61346-2	Q		
Equipment marking acc. to DIN 40719 extended	G		
according to IEC 204-2 acc. to IEC 750			
.			
Power Electronics			
Product designation	Soft starter		

Operating current		
• at 40 °C rated value	Α	32
• at 50 °C rated value	Α	29
• at 60 °C rated value	Α	26
Mechanical power output for three-phase motors		
● at 230 V		
— at standard circuit at 40 °C rated value	W	7 500
● at 400 V		
— at standard circuit at 40 °C rated value	W	15 000
Yielded mechanical performance [hp] for three-phase	hp	7.5
AC motor at 200/208 V at standard circuit at 50 °C		
rated value		
Operating frequency rated value	Hz	50 60
Relative negative tolerance of the operating	%	-10
frequency	0/	40
Relative positive tolerance of the operating frequency	%	10
Operating voltage at standard circuit rated value Relative negative tolerance of the operating voltage	V	200 480
at standard circuit	%	-15
Relative positive tolerance of the operating voltage at	%	10
standard circuit		
Minimum load [% of IM]	%	10
Continuous operating current [% of le] at 40 °C	%	115
Power loss [W] at operating current at 40 °C during	W	13
operation typical		
Control electronics		
Type of voltage of the control supply voltage		AC/DC
Control supply voltage frequency 1 rated value	Hz	50
Control supply voltage frequency 2 rated value	Hz	60
Relative negative tolerance of the control supply voltage frequency	%	-10
Relative positive tolerance of the control supply	%	10
voltage frequency	,,	
Control supply voltage 1 at AC		
• at 50 Hz rated value	V	24
• at 60 Hz rated value	V	24
Relative negative tolerance of the control supply	%	-15
voltage at AC at 60 Hz		
Relative positive tolerance of the control supply	%	10
voltage at AC at 60 Hz		
Control supply voltage 1 at DC rated value	V	24
Relative negative tolerance of the control supply	%	-15

voltage at DC

Relative positive tolerance of the control supply voltage at DC	%	10
Display version for fault signal		red
Mechanical data		
Size of engine control device		S0
Width	mm	45
Height	mm	150
Depth	mm	150
Mounting type		screw and snap-on mounting
Mounting position		With vertical mounting surface +/-10° rotatable, with vertical mounting surface +/- 10° tiltable to the front and back
Required spacing with side-by-side mounting		
• upwards	mm	60
• at the side	mm	15
• downwards	mm	40
Wire length maximum	m	300
Number of poles for main current circuit		3
Connections/Terminals		
Type of electrical connection		
• for main current circuit		spring-loaded terminals
 for auxiliary and control current circuit 		spring-loaded terminals
Number of NC contacts for auxiliary contacts		0
Number of NO contacts for auxiliary contacts		1
Number of CO contacts for auxiliary contacts		0
Type of connectable conductor cross-sections for main contacts for box terminal using the front clamping point		
• solid		2x (1 2.5 mm²), 2x (2.5 6 mm²)
 finely stranded with core end processing 		2x (1 2.5 mm²), 2x (2.5 6 mm²)
Type of connectable conductor cross-sections at AWG conductors for main contacts for box terminal		
using the front clamping point		1x 8, 2x (16 10)
Type of connectable conductor cross-sections for main contacts		
• solid		1 10 mm²
 finely stranded with core end processing 		1 6 mm²
Type of connectable conductor cross-sections for auxiliary contacts		
• solid		2x (0.25 2.5 mm²)
 finely stranded with core end processing 		2x (0.25 1.5 mm²)
Type of connectable conductor cross-sections at AWG conductors		

• for main contacts	16 8
• for auxiliary contacts	2x (24 14)

Ambient conditions			
Installation altitude at height above sea level	m	5 000	
Environmental category			
 during transport acc. to IEC 60721 		3K6 (no formation of ice, no condensation), 3C3 (no salt mist), 3S2 (sand must not get into the devices), 3M6	
• during storage acc. to IEC 60721		3K6 (no formation of ice, no condensation), 3C3 (no salt mist), 3S2 (sand must not get into the devices), 3M6	
 during operation acc. to IEC 60721 		3K6 (no formation of ice, no condensation), 3C3 (no salt mist), 3S2 (sand must not get into the devices), 3M6	
Ambient temperature			
 during operation 	°C	-25 + 60	
 during storage 	°C	-40 +80	
Derating temperature	°C	40	
Protection class IP		IP20	

Certificates/approvals

General Product Approval	EMC	Declaration of
		Conformity













Test Certificates	other		
Type Test Certificates/Test	Miscellaneous	Environmental Confirmations	Confirmation
Report			

UL/CSA ratings		
Yielded mechanical performance [hp] for three-phase		
AC motor		
● at 220/230 V		
 at standard circuit at 50 °C rated value 	hp	7.5
● at 460/480 V		
— at standard circuit at 50 °C rated value	hp	20
Contact rating of auxiliary contacts according to UL		B300 / R300

Further information

Simulation Tool for Soft Starters (STS)

https://support.industry.siemens.com/cs/ww/en/view/101494917

Information- and Downloadcenter (Catalogs, Brochures,...)

http://www.siemens.com/industrial-controls/catalogs

Industry Mall (Online ordering system)

https://mall.industry.siemens.com/mall/en/en/Catalog/product?mlfb=3RW3027-2BB04


Cax online generator

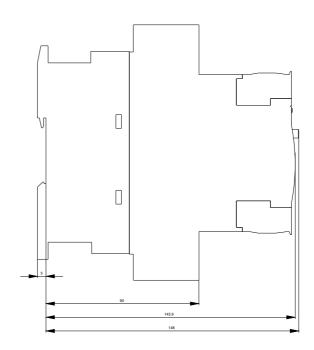
 $\underline{\text{http://support.automation.siemens.com/WW/CAXorder/default.aspx?lang=en\&mlfb=3RW3027-2BB04}$


Service&Support (Manuals, Certificates, Characteristics, FAQs,...)

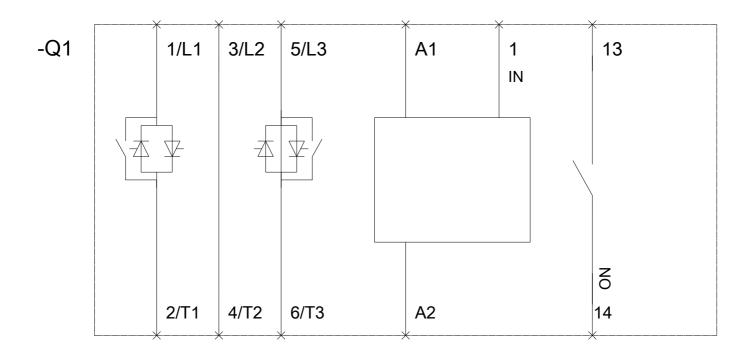
https://support.industry.siemens.com/cs/ww/en/ps/3RW3027-2BB04

Image database (product images, 2D dimension drawings, 3D models, device circuit diagrams, EPLAN macros, ...) http://www.automation.siemens.com/bilddb/cax_de.aspx?mlfb=3RW3027-2BB04&lang=en









last modified: 07/20/2017