## **SIEMENS**

Data sheet 3RW30 16-1BB14



SIRIUS SOFT STARTER, SIZE S00, 9A, 4KW/400V, 40 DEGREES, 200-480V AC, 110-230V AC/DC, SCREW TERMINALS

roduct brandname	SIRIUS
<ul> <li>Product equipment Integrated bypass contact system</li> </ul>	Yes
Product feature Thyristors	Yes
Product function	
Intrinsic device protection	No
<ul> <li>motor overload protection</li> </ul>	No
<ul> <li>Evaluation of thermistor motor protection</li> </ul>	No
External reset	No
Adjustable current limitation	No
Inside-delta circuit	No
Product component Motor brake output	No
Equipment marking acc. to DIN EN 61346-2	Q
Equipment marking acc. to DIN 40719 extended according to IEC 204-2 acc. to IEC 750	G

Product designation

Soft starter

Operating current		
• at 40 °C rated value	Α	9
● at 50 °C rated value	Α	8
at 60 °C rated value	Α	7
Mechanical power output for three-phase motors		
● at 230 V		
— at standard circuit at 40 °C rated value	W	2 200
● at 400 V		
— at standard circuit at 40 °C rated value	W	4 000
Yielded mechanical performance [hp] for three-phase	hp	2
AC motor at 200/208 V at standard circuit at 50 °C		
rated value		
Operating frequency rated value	Hz	50 60
Relative negative tolerance of the operating frequency	%	-10
Relative positive tolerance of the operating frequency	%	10
Operating voltage at standard circuit rated value	V	200 480
Relative negative tolerance of the operating voltage at standard circuit	%	-15
Relative positive tolerance of the operating voltage at standard circuit	%	10
Minimum load [% of IM]	%	10
Continuous operating current [% of le] at 40 °C	%	115
Power loss [W] at operating current at 40 °C during operation typical	W	1
Control electronics		
Type of voltage of the control supply voltage		AC/DC
Control complexed to as from support 4 metal value		F0

Control electronics			
Type of voltage of the control supply voltage		AC/DC	
Control supply voltage frequency 1 rated value	Hz	50	
Control supply voltage frequency 2 rated value	Hz	60	
Relative negative tolerance of the control supply voltage frequency	%	-10	
Relative positive tolerance of the control supply voltage frequency	%	10	
Control supply voltage 1 at AC at 50 Hz	V	110 230	
Control supply voltage 1 at AC at 60 Hz	V	110 230	
Relative negative tolerance of the control supply voltage at AC at 60 Hz	%	-20	
Relative positive tolerance of the control supply voltage at AC at 60 Hz	%	20	
Control supply voltage 1 at DC	V	110 230	
Relative negative tolerance of the control supply voltage at DC	%	-20	
Relative positive tolerance of the control supply voltage at DC	%	20	

Display version for fault signal		red
Mechanical data		
Size of engine control device		S00
Width	mm	45
Height	mm	95
Depth	mm	150
Mounting type	_	screw and snap-on mounting
Mounting position		With vertical mounting surface +/-10° rotatable, with vertical mounting surface +/- 10° tiltable to the front and back
Required spacing with side-by-side mounting		
• upwards	mm	60
• at the side	mm	15
• downwards	mm	40
Wire length maximum	m	300
Number of poles for main current circuit		3
Connections/Terminals		
Type of electrical connection		
for main current circuit		screw-type terminals
<ul> <li>for auxiliary and control current circuit</li> </ul>		screw-type terminals
Number of NC contacts for auxiliary contacts		0
Number of NO contacts for auxiliary contacts		1
Number of CO contacts for auxiliary contacts		0
Type of connectable conductor cross-sections for main contacts for box terminal using the front clamping point		
• solid		2x (1 2.5 mm²), 2x (2.5 6 mm²)
<ul> <li>finely stranded with core end processing</li> </ul>		2x (1 2.5 mm²), 2x (2.5 6 mm²)
Type of connectable conductor cross-sections at AWG conductors for main contacts for box terminal		
<ul> <li>using the front clamping point</li> </ul>		2x (16 10)
Type of connectable conductor cross-sections for auxiliary contacts		
• solid		2x (0.25 2.5 mm²)
• finely stranded with core end processing		2x (0.25 1.5 mm²)
Type of connectable conductor cross-sections at AWG conductors		
• for auxiliary contacts		2x (20 14)
<ul> <li>for auxiliary contacts finely stranded with core end processing</li> </ul>		2x (20 16)
Ambient conditions		
Installation altitude at height above sea level	m	5 000
Environmental category		

<ul> <li>during transport acc. to IEC 60721</li> </ul>		3K6 (no formation of ice, no condensation), 3C3 (no salt mist), 3S2 (sand must not get into the devices), 3M6
<ul> <li>during storage acc. to IEC 60721</li> </ul>		3K6 (no formation of ice, no condensation), 3C3 (no salt mist), 3S2 (sand must not get into the devices), 3M6
<ul> <li>during operation acc. to IEC 60721</li> </ul>		3K6 (no formation of ice, no condensation), 3C3 (no salt mist), 3S2 (sand must not get into the devices), 3M6
Ambient temperature		
<ul><li>during operation</li></ul>	°C	-25 +60
during storage	°C	-40 +80
Derating temperature	°C	40
Protection class IP		IP20

**General Product Approval EMC Declaration of** Conformity













Test	other			
Certificates				
Type Test	Environmental	Miscellaneous	Confirmation	
Certificates/Test	Confirmations			
Report				

UL/CSA ratings		
Yielded mechanical performance [hp] for three-phase		
AC motor		
● at 220/230 V		
<ul> <li>at standard circuit at 50 °C rated value</li> </ul>	hp	2
● at 460/480 V		
— at standard circuit at 50 °C rated value	hp	5
Contact rating of auxiliary contacts according to UL		B300 / R300

Simulation Tool for Soft Starters (STS)

https://support.industry.siemens.com/cs/ww/en/view/101494917

Information- and Downloadcenter (Catalogs, Brochures,...) http://www.siemens.com/industrial-controls/catalogs

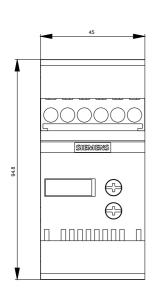
Industry Mall (Online ordering system)

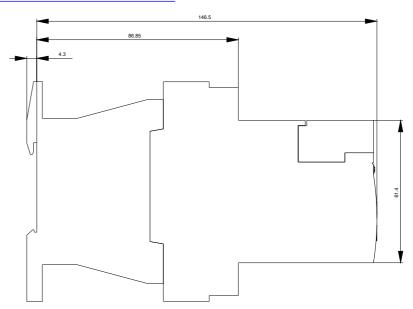
https://mall.industry.siemens.com/mall/en/en/Catalog/product?mlfb=3RW3016-1BB14

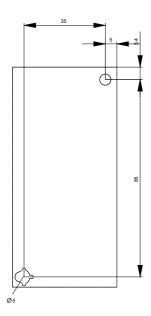
http://support.automation.siemens.com/WW/CAXorder/default.aspx?lang=en&mlfb=3RW3016-1BB14

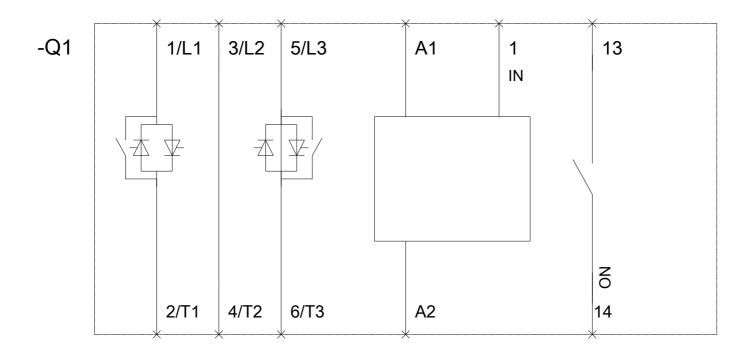
Service&Support (Manuals, Certificates, Characteristics, FAQs,...) https://support.industry.siemens.com/cs/ww/en/ps/3RW3016-1BB14

Image database (product images, 2D dimension drawings, 3D models, device circuit diagrams, EPLAN macros, ...) <a href="http://www.automation.siemens.com/bilddb/cax\_de.aspx?mlfb=3RW3016-1BB14&lang=en">http://www.automation.siemens.com/bilddb/cax\_de.aspx?mlfb=3RW3016-1BB14&lang=en</a>









last modified: 07/20/2017