SIEMENS

Data sheet 3RW30 13-1BB04



SIRIUS SOFT STARTER, SIZE S00, 3.6A, 1.5KW/400V, 40 DEGREES, 200-480V AC, 24V AC/DC, SCREW TERMINALS

roduct brandname	SIRIUS
 Product equipment Integrated bypass contact system 	Yes
Product feature Thyristors	Yes
Product function	
Intrinsic device protection	No
 motor overload protection 	No
 Evaluation of thermistor motor protection 	No
External reset	No
Adjustable current limitation	No
Inside-delta circuit	No
Product component Motor brake output	No
Equipment marking acc. to DIN EN 61346-2	Q
Equipment marking acc. to DIN 40719 extended according to IEC 204-2 acc. to IEC 750	G

Product designation

Soft starter

Operating current		
● at 40 °C rated value	Α	3.6
• at 50 °C rated value	Α	3.3
• at 60 °C rated value	Α	3
Mechanical power output for three-phase motors		
● at 230 V		
 at standard circuit at 40 °C rated value 	W	750
● at 400 V		
— at standard circuit at 40 °C rated value	W	1 500
Yielded mechanical performance [hp] for three-phase	hp	0.5
AC motor at 200/208 V at standard circuit at 50 °C rated value		
Operating frequency rated value	Hz	50 60
Relative negative tolerance of the operating	%	-10
frequency		
Relative positive tolerance of the operating frequency	%	10
Operating voltage at standard circuit rated value	V	200 480
Relative negative tolerance of the operating voltage at standard circuit	%	-15
Relative positive tolerance of the operating voltage at standard circuit	%	10
Minimum load [% of IM]	%	10
Continuous operating current [% of le] at 40 °C	%	115
Power loss [W] at operating current at 40 °C during operation typical	W	0.25
Control electronics		
Type of voltage of the control supply voltage		AC/DC
Control supply voltage frequency 1 rated value	Hz	50
Control supply voltage frequency 2 rated value	Hz	60
Relative negative tolerance of the control supply voltage frequency	%	-10
Relative positive tolerance of the control supply voltage frequency	%	10
Control supply voltage 1 at AC		
• at 50 Hz rated value	V	24
• at 60 Hz rated value	V	24
Relative negative tolerance of the control supply voltage at AC at 60 Hz	%	-20
Relative positive tolerance of the control supply voltage at AC at 60 Hz	%	20
Control supply voltage 1 at DC rated value	V	24
Relative negative tolerance of the control supply voltage at DC	%	-20

Relative positive tolerance of the control supply voltage at DC	%	20
Display version for fault signal		red
Mechanical data		
Size of engine control device		S00
Width	mm	45
Height	mm	95
Depth	mm	150
Mounting type		screw and snap-on mounting
Mounting position		With vertical mounting surface +/-10° rotatable, with vertical mounting surface +/- 10° tiltable to the front and back
Required spacing with side-by-side mounting		
• upwards	mm	60
• at the side	mm	15
• downwards	mm	40
Wire length maximum	m	300
Number of poles for main current circuit		3
Connections/Terminals		
Type of electrical connection		
 for main current circuit 		screw-type terminals
 for auxiliary and control current circuit 		screw-type terminals
Number of NC contacts for auxiliary contacts		0
Number of NO contacts for auxiliary contacts		1
Number of CO contacts for auxiliary contacts		0
Type of connectable conductor cross-sections for main contacts for box terminal using the front clamping point		
• solid		2x (1 2.5 mm²), 2x (2.5 6 mm²)
 finely stranded with core end processing 		2x (1 2.5 mm²), 2x (2.5 6 mm²)
Type of connectable conductor cross-sections at AWG conductors for main contacts for box terminal		
 using the front clamping point 		2x (16 10)
Type of connectable conductor cross-sections for auxiliary contacts		
• solid		2x (0.25 2.5 mm²)
• finely stranded with core end processing		2x (0.25 1.5 mm²)
Type of connectable conductor cross-sections at AWG conductors		
for auxiliary contacts		2x (20 14)
for auxiliary contacts finely stranded with core end processing		2x (20 16)

Ambient conditions

Installation altitude at height above sea level	m	5 000
Environmental category		
 during transport acc. to IEC 60721 		3K6 (no formation of ice, no condensation), 3C3 (no salt mist), 3S2 (sand must not get into the devices), 3M6
• during storage acc. to IEC 60721		3K6 (no formation of ice, no condensation), 3C3 (no salt mist), 3S2 (sand must not get into the devices), 3M6
 during operation acc. to IEC 60721 		3K6 (no formation of ice, no condensation), 3C3 (no salt mist), 3S2 (sand must not get into the devices), 3M6
Ambient temperature	_	
during operation	°C	-25 + 60
during storage	°C	-40 + 80
Derating temperature	°C	40
Protection class IP		IP20

General Product Approval EMC Declaration of Conformity













Test Certificates	other		
Type Test Certificates/Test Report	Miscellaneous	Environmental Confirmations	Confirmation

UL/CSA ratings				
Yielded mechanical performance [hp] for three-phase				
AC motor				
● at 220/230 V				
 at standard circuit at 50 °C rated value 	hp	0.5		
● at 460/480 V				
— at standard circuit at 50 °C rated value	hp	1.5		
Contact rating of auxiliary contacts according to UL		B300 / R300		

Simulation Tool for Soft Starters (STS)
https://support.industry.siemens.com/cs/ww/en/view/101494917

Information- and Downloadcenter (Catalogs, Brochures,...)

http://www.siemens.com/industrial-controls/catalogs

Industry Mall (Online ordering system)

https://mall.industry.siemens.com/mall/en/en/Catalog/product?mlfb=3RW3013-1BB04

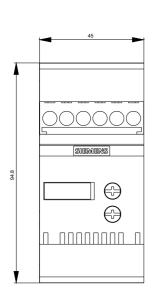
Cax online generator

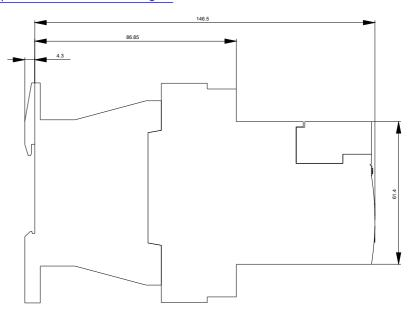
http://support.automation.siemens.com/WW/CAXorder/default.aspx?lang=en&mlfb=3RW3013-1BB04

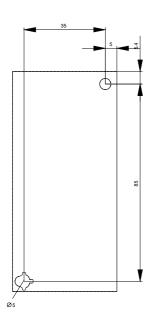
Service&Support (Manuals, Certificates, Characteristics, FAQs,...)

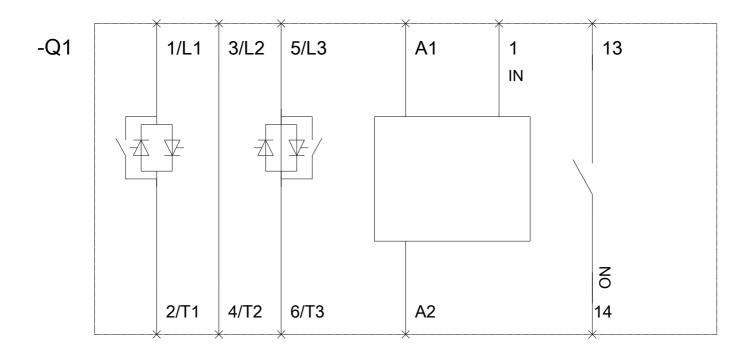
https://support.industry.siemens.com/cs/ww/en/ps/3RW3013-1BB04

Image database (product images, 2D dimension drawings, 3D models, device circuit diagrams, EPLAN macros, ...) http://www.automation.siemens.com/bilddb/cax_de.aspx?mlfb=3RW3013-1BB04&lang=en









last modified: 07/20/2017