SIEMENS

Data sheet 3RH2911-1DA20

LATERAL AUX.SWITCH BLOCK, SIDE, 2NO, CURR.PATH: 1NO, 1NO, FOR MOTOR CONTACTORS, SZ S00, SCREW TERMINAL R: 23/24, 33/34 L:43/44, 53/54



| General technical data | |
|---|--|
| product brandname | SIRIUS |
| Suitability for use | Contactor relay and power contactor |
| Protection class IP on the front | IP20 |
| Ambient temperature | |
| during storage | -55 +80 °C |
| during operation | -25 +60 °C |
| Mechanical service life (switching cycles) typical | 10 000 000 |
| Electrical endurance (switching cycles) at AC-15 at 230 V typical | 200 000 |
| Contact reliability | one incorrect switching operation of 100 million switching operations (17 V, 1 mA) |
| Contact reliability of auxiliary contacts | 1 faulty switching per 100 million (17 V, 1 mA) |
| Insulation voltage with degree of pollution 3 rated value | 690 V |
| Surge voltage resistance rated value | 6 kV |

| Auxiliary | circuit | |
|-----------|---------|--|
| | | |

Number of NC contacts for auxiliary contacts

• instantaneous contact

0

| lagging switching | 0 |
|---|--------|
| Number of NO contacts for auxiliary contacts | |
| • instantaneous contact | 2 |
| • leading contact | 0 |
| Operating current of auxiliary contacts at AC-12 | |
| ● at 24 V | 10 A |
| ● at 230 V | 10 A |
| • maximum | 10 A |
| Operating current | |
| of auxiliary contacts | |
| — at AC-14 | |
| — at 125 V | 6 A |
| — at 250 V | 6 A |
| — at AC-15 | |
| — at 24 V | 6 A |
| — at 230 V | 6 A |
| — at 400 V | 3 A |
| • at AC-15 at 690 V rated value | 1 A |
| Operating current | |
| of auxiliary contacts at DC-12 | |
| — at 24 V | 10 A |
| — at 110 V | 3 A |
| — at 220 V | 1 A |
| with 2 current paths in series at DC-12 | |
| — at 24 V rated value | 10 A |
| — at 60 V rated value | 10 A |
| — at 110 V rated value | 4 A |
| — at 220 V rated value | 2 A |
| — at 440 V rated value | 1.3 A |
| — at 600 V rated value | 0.65 A |
| • with 3 current paths in series at DC-12 | |
| — at 24 V rated value | 10 A |
| — at 60 V rated value | 10 A |
| — at 110 V rated value | 10 A |
| — at 220 V rated value | 3.6 A |
| — at 440 V rated value | 2.5 A |
| — at 600 V rated value | 1.8 A |
| Operating current | |
| of auxiliary contacts at DC-13 | |
| — at 24 V | 6 A |
| — at 60 V | 2 A |

| — at 110 V | 1 A |
|---|--------|
| — at 220 V | 0.3 A |
| • with 2 current paths in series at DC-13 | |
| — at 24 V rated value | 10 A |
| — at 60 V rated value | 3.5 A |
| — at 110 V rated value | 1.3 A |
| — at 220 V rated value | 0.9 A |
| — at 440 V rated value | 0.2 A |
| — at 600 V rated value | 0.1 A |
| • with 3 current paths in series at DC-13 | |
| — at 24 V rated value | 10 A |
| — at 60 V rated value | 4.7 A |
| — at 110 V rated value | 3 A |
| — at 220 V rated value | 1.2 A |
| — at 440 V rated value | 0.5 A |
| — at 600 V rated value | 0.26 A |
| | |

| nstallation/ mounting/ dimensions | |
|-----------------------------------|------------------|
| Mounting type | snap-on mounting |
| Width | 10 mm |
| Height | 57.4 mm |
| Depth | 66 mm |

| Connections/Terminals | |
|---|-------------------------------------|
| Type of electrical connection for auxiliary and control current circuit | screw-type terminals |
| | |
| Type of connectable conductor cross-sections | |
| for auxiliary contacts | |
| — finely stranded | |
| — with core end processing | 2x (0.5 1.5 mm²), 2x (0.75 2.5 mm²) |
| at AWG conductors for auxiliary contacts | 2x (20 16), 2x (18 14) |

| Safety related data | |
|--|-----------|
| Product function Mirror contact acc. to IEC 60947-4-1 | Yes |
| • Note | with 3RT2 |
| Product function positively driven operation acc. to IEC 60947-5-1 | No |

Certificates/approvals

General Product Approval

Declaration of Conformity

Test Certificates











Special Test Certificate

Test Certificates **Shipping Approval**

Type Test
Certificates/Test
Report







GL





Shipping Approval

other





Environmental Confirmations

Confirmation



Further informatior

Information- and Downloadcenter (Catalogs, Brochures,...)

http://www.siemens.com/industrial-controls/catalogs

Industry Mall (Online ordering system)

https://mall.industry.siemens.com/mall/en/en/Catalog/product?mlfb=3RH2911-1DA20

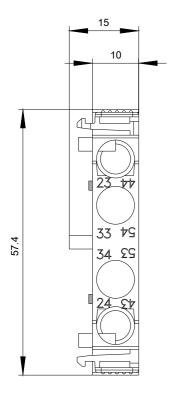
Cax online generator

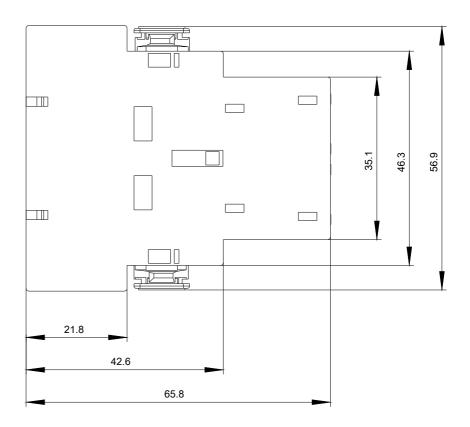
http://support.automation.siemens.com/WW/CAXorder/default.aspx?lang=en&mlfb=3RH2911-1DA20

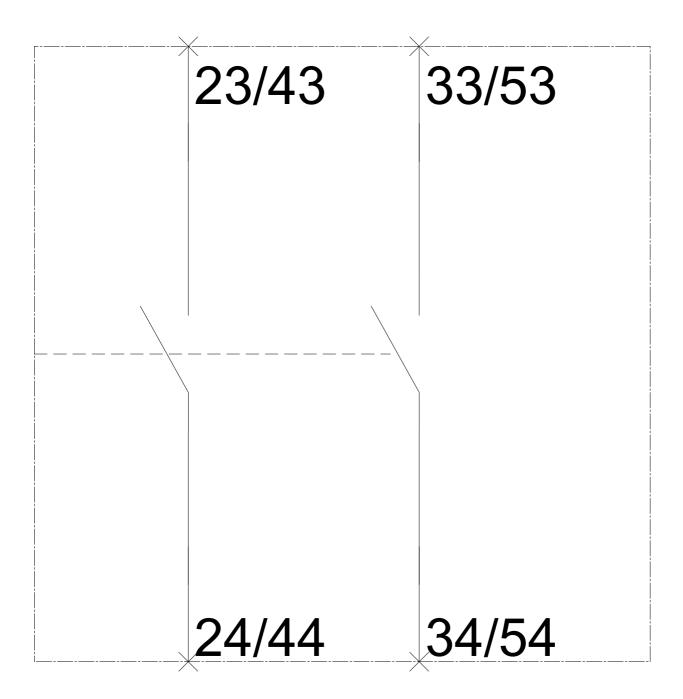
Service&Support (Manuals, Certificates, Characteristics, FAQs,...)

https://support.industry.siemens.com/cs/ww/en/ps/3RH2911-1DA20

Image database (product images, 2D dimension drawings, 3D models, device circuit diagrams, EPLAN macros, ...) http://www.automation.siemens.com/bilddb/cax_de.aspx?mlfb=3RH2911-1DA20&lang=en







06/20/2017 last modified: