# **SIEMENS**

Data sheet 3RH2911-1DA02

LATERAL AUX.SWITCH BLOCK,SIDE, 2NC, CURR.PATH: 1NC, 1NC, FOR MOTOR CONTACTORS, SZ S00, SCREW TERMINAL R: 21/22, 31/32 L: 41/42, 51/52



General technical data	
product brandname	SIRIUS
Suitability for use	Contactor relay and power contactor
Protection class IP on the front	IP20
Ambient temperature	
during storage	-55 +80 °C
during operation	-25 +60 °C
Mechanical service life (switching cycles) typical	10 000 000
Electrical endurance (switching cycles) at AC-15 at 230 V typical	200 000
Contact reliability	one incorrect switching operation of 100 million switching operations (17 V, 1 mA)
Contact reliability of auxiliary contacts	1 faulty switching per 100 million (17 V, 1 mA)
Insulation voltage with degree of pollution 3 rated value	690 V
Surge voltage resistance rated value	6 kV

## Auxiliary circuit

Number of NC contacts for auxiliary contacts

• instantaneous contact

<ul> <li>lagging switching</li> </ul>	0
Number of NO contacts for auxiliary contacts	
• instantaneous contact	0
• leading contact	0
Operating current of auxiliary contacts at AC-12	
● at 24 V	10 A
● at 230 V	10 A
• maximum	10 A
Operating current	
of auxiliary contacts	
— at AC-14	
— at 125 V	6 A
— at 250 V	6 A
— at AC-15	
— at 24 V	6 A
— at 230 V	6 A
— at 400 V	3 A
• at AC-15 at 690 V rated value	1 A
Operating current	
<ul><li>of auxiliary contacts at DC-12</li></ul>	
— at 24 V	10 A
— at 110 V	3 A
— at 220 V	1 A
<ul><li>with 2 current paths in series at DC-12</li></ul>	
— at 24 V rated value	10 A
— at 60 V rated value	10 A
— at 110 V rated value	4 A
— at 220 V rated value	2 A
— at 440 V rated value	1.3 A
— at 600 V rated value	0.65 A
• with 3 current paths in series at DC-12	
— at 24 V rated value	10 A
— at 60 V rated value	10 A
— at 110 V rated value	10 A
— at 220 V rated value	3.6 A
— at 440 V rated value	2.5 A
— at 600 V rated value	1.8 A
Operating current	
<ul> <li>of auxiliary contacts at DC-13</li> </ul>	
— at 24 V	6 A
— at 60 V	2 A

— at 110 V	1 A
— at 220 V	0.3 A
• with 2 current paths in series at DC-13	
— at 24 V rated value	10 A
— at 60 V rated value	3.5 A
— at 110 V rated value	1.3 A
— at 220 V rated value	0.9 A
— at 440 V rated value	0.2 A
— at 600 V rated value	0.1 A
• with 3 current paths in series at DC-13	
— at 24 V rated value	10 A
— at 60 V rated value	4.7 A
— at 110 V rated value	3 A
— at 220 V rated value	1.2 A
— at 440 V rated value	0.5 A
— at 600 V rated value	0.26 A

Installation/ mounting/ dimensions	
Mounting type	snap-on mounting
Width	10 mm
Height	57.4 mm
Depth	66 mm

Connections/Terminals	
Type of electrical connection for auxiliary and control current circuit	screw-type terminals
<del></del>	
Type of connectable conductor cross-sections	
for auxiliary contacts	
— finely stranded	
<ul> <li>— with core end processing</li> </ul>	2x (0.5 1.5 mm²), 2x (0.75 2.5 mm²)
<ul> <li>at AWG conductors for auxiliary contacts</li> </ul>	2x (20 16), 2x (18 14)

Safety related data	
Product function Mirror contact acc. to IEC 60947-4-1	Yes
• Note	with 3RT2
Product function positively driven operation acc. to	No
IEC 60947-5-1	

### Certificates/approvals

#### **General Product Approval**

Declaration of Conformity

Test Certificates











Special Test Certificate

Test Certificates Shipping Approval

Type Test
Certificates/Test
Report







GL





**Shipping Approval** 

other





Environmental Confirmations

Confirmation



#### Further information

Information- and Downloadcenter (Catalogs, Brochures,...)

http://www.siemens.com/industrial-controls/catalogs

Industry Mall (Online ordering system)

https://mall.industry.siemens.com/mall/en/en/Catalog/product?mlfb=3RH2911-1DA02

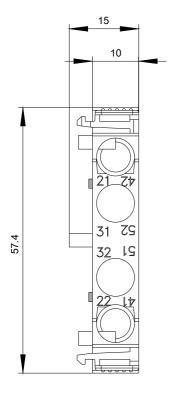
Cax online generator

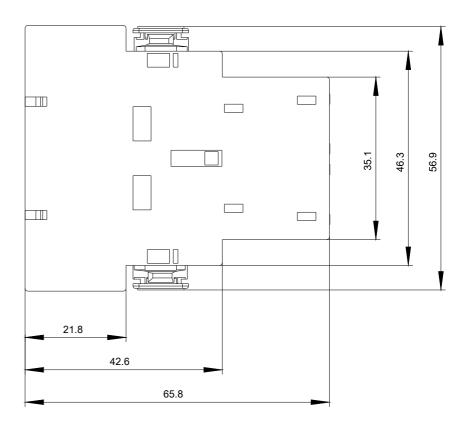
http://support.automation.siemens.com/WW/CAXorder/default.aspx?lang=en&mlfb=3RH2911-1DA02

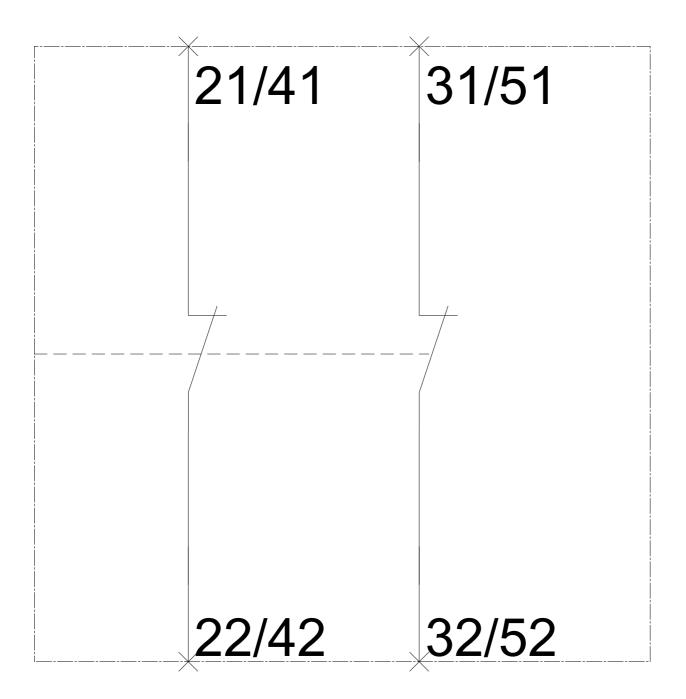
Service&Support (Manuals, Certificates, Characteristics, FAQs,...)

https://support.industry.siemens.com/cs/ww/en/ps/3RH2911-1DA02

Image database (product images, 2D dimension drawings, 3D models, device circuit diagrams, EPLAN macros, ...) http://www.automation.siemens.com/bilddb/cax\_de.aspx?mlfb=3RH2911-1DA02&lang=en







last modified: 06/20/2017