Data sheet

LOAD FEEDER FUSELESS DIRECT START, AC 400V, SZ S00 0.18. . . 0.25A, AC 230V SCREW CONNECTION FOR RAIL-MOUNTING, TYPE OF COORDINATION 2, IQ = 150KA (ALSO FULFILLS TYPE OF COORDINATION 1) 1NO (CONTACTOR)



Product brand name	SIRIUS
Product designation	Direct (on-line) starter
Design of the product	for standard rail or screw mounting
Product type designation	3RA21
Manufacturer's article number	
 of the supplied contactor 	3RT2015-1AP01
 of the supplied circuit-breakers 	3RV2011-0CA10
 of the supplied link module 	3RA1921-1DA00

General technical data	
Size of the circuit-breaker	S00
Size of load feeder	S00
Insulation voltage	
 with degree of pollution 3 rated value 	690 V
Surge voltage resistance rated value	6 kV
Protection class IP	
• on the front	IP20
Type of assignment	2
Protection against electrical shock	finger-safe

Ambient conditions	
Ambient temperature	
during operation	-20 +60 °C
during storage	-50 +80 °C
during transport	-50 +80 °C
Temperature compensation	-20 +60 °C
Main circuit	
Number of poles for main current circuit	3
Adjustable pick-up value current of the current- dependent overload release	0.18 0.25 A
Operating voltage	
• rated value	690 V
at AC-3 rated value maximum	690 V
	50 60 Hz
Operating frequency rated value Operating current	50 00 TIZ
• at AC-3	
	0.2 A
— at 400 V rated value	0.2 A
Operating power	
• at AC-3	COW
— at 400 V rated value	60 W
Control circuit/ Control	
Control supply voltage at AC	
• at 50 Hz rated value	230 V
• at 60 Hz rated value	230 V
Apparent holding power of magnet coil at AC	4.2 V·A
Auxiliary circuit	
Product extension Auxiliary switch	Yes
·	Yes
Product extension Auxiliary switch Protective and monitoring functions Trip class	Yes CLASS 10
Protective and monitoring functions	
Protective and monitoring functions Trip class Design of the overload release	CLASS 10
Protective and monitoring functions Trip class Design of the overload release UL/CSA ratings	CLASS 10
Protective and monitoring functions Trip class Design of the overload release UL/CSA ratings Full-load current (FLA) for three-phase AC motor	CLASS 10 thermal (bimetallic)
Protective and monitoring functions Trip class Design of the overload release UL/CSA ratings	CLASS 10
Protective and monitoring functions Trip class Design of the overload release UL/CSA ratings Full-load current (FLA) for three-phase AC motor • at 480 V rated value Short-circuit protection	CLASS 10 thermal (bimetallic)
Protective and monitoring functions Trip class Design of the overload release UL/CSA ratings Full-load current (FLA) for three-phase AC motor • at 480 V rated value Short-circuit protection Product function Short circuit protection	CLASS 10 thermal (bimetallic) 0.25 A Yes
Protective and monitoring functions Trip class Design of the overload release UL/CSA ratings Full-load current (FLA) for three-phase AC motor • at 480 V rated value Short-circuit protection Product function Short circuit protection Design of the short-circuit trip	CLASS 10 thermal (bimetallic) 0.25 A
Protective and monitoring functions Trip class Design of the overload release UL/CSA ratings Full-load current (FLA) for three-phase AC motor • at 480 V rated value Short-circuit protection Product function Short circuit protection	CLASS 10 thermal (bimetallic) 0.25 A Yes
Protective and monitoring functions Trip class Design of the overload release UL/CSA ratings Full-load current (FLA) for three-phase AC motor • at 480 V rated value Short-circuit protection Product function Short circuit protection Design of the short-circuit trip	CLASS 10 thermal (bimetallic) 0.25 A Yes
Protective and monitoring functions Trip class Design of the overload release UL/CSA ratings Full-load current (FLA) for three-phase AC motor • at 480 V rated value Short-circuit protection Product function Short circuit protection Design of the short-circuit trip Conditional short-circuit current (Iq)	CLASS 10 thermal (bimetallic) 0.25 A Yes magnetic
Protective and monitoring functions Trip class Design of the overload release UL/CSA ratings Full-load current (FLA) for three-phase AC motor • at 480 V rated value Short-circuit protection Product function Short circuit protection Design of the short-circuit trip Conditional short-circuit current (Iq) • at 400 V acc. to IEC 60947-4-1 rated value	CLASS 10 thermal (bimetallic) 0.25 A Yes magnetic

Mounting type	screw and snap-on mounting onto 35 mm standard mounting rail
Height	167.2 mm
Width	45 mm
Depth	97.1 mm
Required spacing	
for grounded parts	
— forwards	20 mm
— Backwards	0 mm
— upwards	50 mm
— at the side	20 mm
— downwards	10 mm
• for live parts	
— forwards	20 mm
— Backwards	0 mm
— upwards	50 mm
— downwards	10 mm
— at the side	20 mm
Connections/Terminals	
Type of electrical connection	
• for main current circuit	screw-type terminals
Safety related data	
B10 value	
 with high demand rate acc. to SN 31920 	1 000 000
Proportion of dangerous failures	
• with high demand rate acc. to SN 31920	73 %
Certificates/approvals	

General Product Approval

For use in hazardous locations

Declaration of Conformity











IECEx



Test Certificates

Marine / Shipping

Special Test Certificate Type Test
Certificates/Test
Report









Marine / Shipping

other

Railway







Environmental Confirmations

Confirmation

Vibration and Shock

Further information

Information- and Downloadcenter (Catalogs, Brochures,...)

http://www.siemens.com/industrial-controls/catalogs

Industry Mall (Online ordering system)

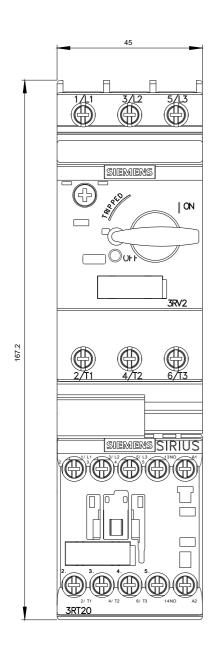
https://mall.industry.siemens.com/mall/en/en/Catalog/product?mlfb=3RA2110-0CA15-1AP0

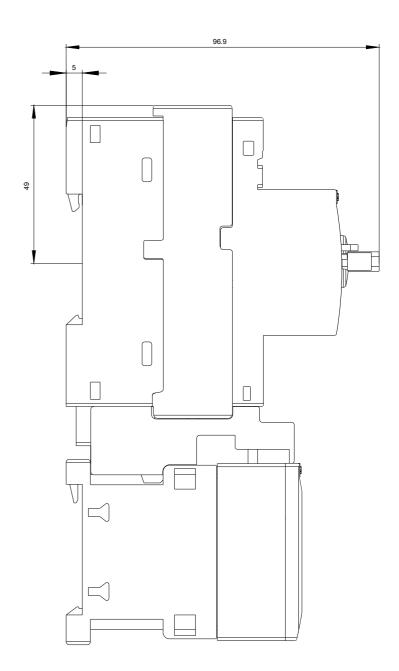
Cax online generator

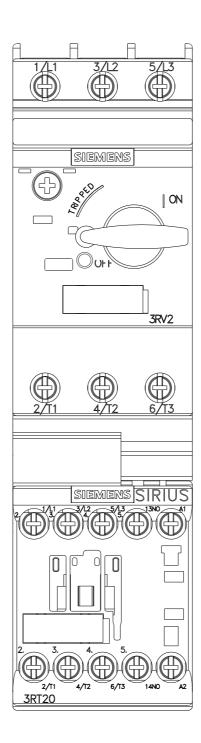
http://support.automation.siemens.com/WW/CAXorder/default.aspx?lang=en&mlfb=3RA2110-0CA15-1AP0

Service&Support (Manuals, Certificates, Characteristics, FAQs,...) https://support.industry.siemens.com/cs/ww/en/ps/3RA2110-0CA15-1AP0

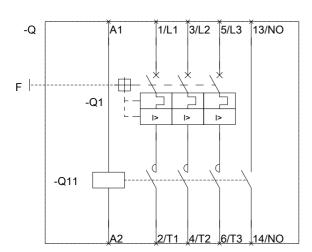
Image database (product images, 2D dimension drawings, 3D models, device circuit diagrams, EPLAN macros, ...) http://www.automation.siemens.com/bilddb/cax_de.aspx?mlfb=3RA2110-0CA15-1AP0&lang=en







DEREMAN



DORAEDCHTESE

07/14/2017 last modified: