

SAGA - DISABLED TOILET SET + PUSH BUTTON

PEP ecopassport®

Environmental Product Declaration





Occument in compliance with ISO 14025: 2006 "Environmental labels and declarations. Type III environmental declarations"

		CONTACT INFORMATION	CONTACT INFORMATION					
		ella.helynranta@fi.abb.com	ella.helynranta@fi.abb.com					
ADDRESS		WEBSITE	WEBSITE					
Porvoon Sisäkehä 2, 06	100 Porvoo, Finland	www.new.abb.com	www.new.abb.com					
STATUS	SECURITY LEVEL	REGISTRATION NUMBER	REV.	LANG.	PAGE			
Approved	Public	ABBG-00317-V01.02-EN	2	en	1/11			



ABB is committed to continually promoting and embedding sustainability across its operations and value chain, aspiring to become a role model for others to follow. With its ABB Purpose, ABB is focusing on reducing harmful emissions, preserving natural resources and championing ethical and humane behavior.

Scan QR code for more information





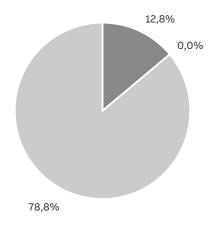
General Information

Reference product	2TKA00004973 - FAP2001-916
Description of the product	SAGA - Signal push button with LED. It can be used as a call button or a rest button in various alert / call systems
Functional unit	To allow a person to request assistance, help, or notify others during 10 years while protecting against penetration of liquids (IP20) in ac-cordance with the standard IEC 60529.
Other products covered	2TKA00004974 - FAP3002-916 2TKA00004975 - FAP2002-916 2TKA00004977 - FIP1011-916 2TKA00004978 - FJW1004-916 2TKA00004979 - FJW1007-916

STATUS	SECURITY LEVEL	REGISTRATION NUMBER	REV.	LANG.	PAGE
Approved	Public	ABBG-00317-V01.02-EN	2	en	2/11

© Copyright 2023 ABB. All rights reserved.

Constituent Materials



Plastics 9,362012 g
Metals 0 g
Others 57,808223 g

Total weight of Reference product

73,37

9

Plastics as % of weight		Metals as % of weight		Others as % of weight		
Name and CAS number	Weight%	Name and CAS number	Weight%	Name and CAS number	Weight%	
PC	9,6	-	-	PCBA	69,2	
PA 66 GF30	3,2	-	-	Cardboard	8,1	
-	х	-	-	Paper & Sticker	1,5	

STATUS	SECURITY LEVEL	REGISTRATION NUMBER	REV.	LANG.	PAGE			
Approved	Public	ABBG-00317-V01.02-EN	2	en	3/11			
© Convright 2023 ARR All rights reserved								



Additional Environmental Information

Manufacturing	Includes the environmental impacts associated with extraction and processing of the raw materials used to produce the product and its packaging, transport to the manufacturing site and assembly.
Distribution	Includes the transportation of the packaged product from the manufacturer's last logistic platform to the distributor.
Installation	Includes the manual installation of the products and the end-of-life of packaging.
Use	Energy consumption is calculated by following the use scenario of the corresponding PSR for active products, taking into account the consumed power and duration of each operating mode identified.
End of life	Includes the transportation of the product to the final end-of-life treatment site and treatment processes.
Benefits and loads beyond the system boundaries	Prevented impacts of recycling materials.

Approved Public ABBG-00317-V01.02-EN 2 en 4/11	STATUS	SECURITY LEVEL	REGISTRATION NUMBER	REV.	LANG.	PAGE
	Approved	Public	ABBG-00317-V01.02-EN	2	en	4/11

© Copyright 2023 ABB. All rights reserved.

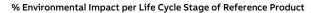


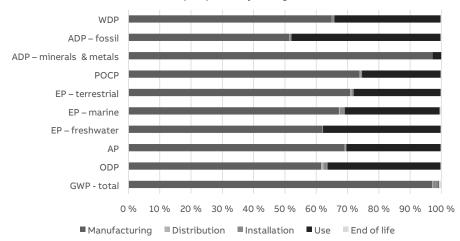
Environmental Impacts

Reference lifetime	10 years
Product category	Other equipment - Active products
Installation elements	End-of-life of the packaging components
Use scenario	Europe
Geographical representativeness	European market with great emphasis on the Nordic and Central Europe.
Technological representativeness	Materials and processes data are specific for the production of one SAGA - Disabled toilet set and push button
Software and database used	Software: Simapro 9.3 Databases: Ecoinvent 3.8 and Industry 2.0
Energy model used	
Manufacturing	Germany, Poland and Finland
	Germany, Poland and Finland Europe
Manufacturing	

STATUS	SECURITY LEVEL	REGISTRATION NUMBER	REV.	LANG.	PAGE			
Approved	Public	ABBG-00317-V01.02-EN	2	en	5/11			
© Copyright 2023 ABB. All rights reserved.								

Common base of mandatory indicators





Environmental impact indicators

Indicator	Unit	Total	Manu- facturing	Distri- bution	Installation	Use	End of life	Bene- fits
GWP-total	kg CO ₂ eq.	2,92E+00	1,80E+00	4,86E-03	2,84E-02	1,08E+00	1,57E-02	-5,81E-0
GWP-fossil	kg CO ₂ eq.	2,86E+00	1,78E+00	4,86E-03	1,66E-02	1,04E+00	1,55E-02	-5,87E-0
GWP-biogenic	kg CO ₂ eq.	5,94E-02	1,54E-02	4,15E-06	1,18E-02	3,21E-02	1,86E-04	6,07E-0
GWP-luluc	kg CO ₂ eq.	6,17E-03	3,60E-03	1,94E-06	9,73E-05	2,46E-03	1,50E-05	-7,22E-0
GWP-fossil = Globa GWP-biogenic = Gl GWP-luluc = Globa	lobal Warming Po	otential biog	genic	ange				
ODP	kg CFC-11 eq.	1,45E-07	8,94E-08	1,14E-09	1,87E-09	5,24E-08	4,14E-10	-4,51E-0
ODP = Depletion p	otential of the st	ratospheric	ozone layer					
AP	H+ eq.	1,97E-02	0,00E+00	3,51E-05	7,28E-05	5,92E-03	3,94E-05	-5,76E-0
AP = Acidification	potential, Accum	ulated Exce	edance					
EP-freshwater	kg P eq.	2,79E-03	3,60E-03	2,87E-07	7,86E-06	1,05E-03	6,21E-06	-1,50E-0
EP-marine	kg N eq.	3,26E-03	2,19E-03	9,71E-06	5,17E-05	9,88E-04	1,71E-05	-1,84E-0
EP-terrestrial	mol N eq.	3,13E-02	2,22E-02	1,07E-04	2,24E-04	8,70E-03	6,85E-05	-2,26E-
EP-freshwater = E EP-marine = Eutro EP-terrestrial = Eu	phication potent	ial, fraction	of nutrients read	hing marine e		rtment		
РОСР	kg NMVOCeq.	9,50E-03	7,01E-03	3,15E-05	4,60E-05	2,39E-03	1,88E-05	-5,09E-0
POCP = Formation	potential of tro	pospheric o	zone					
ADP-minerals & metals	kg Sb eq.	3,37E-04	3,28E-04	1,07E-08	1,87E-09	9,65E-06	5,68E-08	-9,18E-0
ADP-fossil	МЈ	4,64E+01	2,39E+01	7,43E-02	2,32E-01	2,21E+01	1,38E-01	-8,42E+
, LD. 103311	etals = Abiotic de	epletion pot	ential for non-fos	sil resources				
ADP-minerals & mo ADP-fossil = Abiot		ossil resour	ces potential					

STATUS	SECURITY LEVEL	REGISTRATION NUMBER	REV.	LANG.	PAGE				
Approved	Public	ABBG-00317-V01.02-EN	2	en	6/11				
© Copyright 2023 ABB. All rights reserved.									

Common base of mandatory indicators

Inventory flows indicator - Resource use indicators

Indicator	Unit	Total	Manu- facturing	Distri- bution	Installation	Use	End of life	Bene- fits
PERE	МЈ	6,86E+00	2,35E+00	9,05E-04	5,42E-02	4,43E+00	2,59E-02	-7,02E-01
PERM	МЈ	3,88E-01	3,88E-01	0,00E+00	0,00E+00	0,00E+00	0,00E+00	0,00E+00
PERT	МЈ	7,25E+00	2,74E+00	9,05E-04	5,42E-02	4,43E+00	2,59E-02	-7,02E-01
PENRE	МЈ	4,56E+01	2,31E+01	7,43E-02	2,32E-01	2,21E+01	1,38E-01	-8,42E+00
PENRM	MJ	7,41E-01	7,41E-01	0,00E+00	0,00E+00	0,00E+00	0,00E+00	0,00E+00
PENRT	МЈ	4,64E+01	2,38E+01	7,43E-02	2,32E-01	2,21E+01	1,38E-01	-8,42E+00

PERE = Use of renewable primary energy excluding renewable primary energy resources used as raw materials

PERM = Use of renewable primary energy resources used as raw materials

PERT = Total Use of renewable primary energy resources

PENRE = Use of non-renewable primary energy excluding non-renewable primary energy resources used as raw materials

PENRM = Use of non-renewable primary energy resources used as raw materials

PENRT = Total Use of non-renewable primary energy resources

Inventory flows indicator – Indicators describing the use of secondary materials, water, and energy re-sources

Indicator	Unit	Total	Manu- facturing	Distri- bution	Installation	Use	End of life	Bene- fits
SM	kg	1,97E-02	1,97E-02	0,00E+00	0,00E+00	0,00E+00	0,00E+00	0,00E+00
RSF	МЈ	0,00E+00	0,00E+00	0,00E+00	0,00E+00	0,00E+00	0,00E+00	0,00E+00
NRSF	МЈ	0,00E+00	0,00E+00	0,00E+00	0,00E+00	0,00E+00	0,00E+00	0,00E+00
FW	m³	3,04E-02	2,16E-02	7,32E-06	1,68E-04	8,53E-03	6,49E-05	-4,84E-03

SM = Use of secondary material

RSF = Use of renewable secondary fuels

NRSF = Use of non-renewable secondary fuels

FW = Use of net fresh water

Inventory flows indicator – Waste category indicators

Indicator	Unit	Total	Manu- facturing	Distri- bution	Installation	Use	End of life	Bene- fits
Hazardous waste disposed	kg	5,41E-04	5,24E-04	1,70E-07	3,23E-07	1,68E-05	1,15E-07	-8,10E-06
Non- hazardous waste disposed	kg	8,29E-02	7,59E-02	4,24E-04	3,60E-04	5,96E-03	3,09E-04	-4,53E-02
Radioactive waste disposed	kg	2,50E-04	8,66E-05	5,04E-07	6,51E-07	1,61E-04	9,75E-07	-4,87E-05

STATUS	SECURITY LEVEL	REGISTRATION NUMBER	REV.	LANG.	PAGE			
Approved	Public	ABBG-00317-V01.02-EN	2	en	7/11			
a Complete 2002 APP, All violes around								

Copyright 2023 ABB. All rights reserved.

Common base of mandatory indicators

Inventory flows indicator – Output flow indicators

Indicator	Unit	Total	Manu- facturing	Distri- bution	Installation	Use	End of life	Bene- fits
Components for re- use	kg	0,00E+00	0,00E+00	0,00E+00	0,00E+00	0,00E+00	0,00E+00	0,00E+00
Materials for recycling	kg	4,44E-02	0,00E+00	0,00E+00	2,43E-02	0,00E+00	2,01E-02	0,00E+00
Materials for energy recovery	kg	0,00E+00	0,00E+00	0,00E+00	0,00E+00	0,00E+00	0,00E+00	0,00E+00
Exported energy	MJ	0,00E+00	0,00E+00	0,00E+00	0,00E+00	0,00E+00	0,00E+00	0,00E+00

Inventory flow indicator – other indicators

Indicator	Unit	Total	Manu- facturing	Distri- bution	Installation	Use	End of life	Bene- fits
Biogenic carbon content of the product	kg of C	0,00E+00	0,00E+00	0,00E+00	0,00E+00	0,00E+00	0,00E+00	0,00E+00
Biogenic carbon content of the associated packaging	kg of C	1,34E-02	0,00E+00	0,00E+00	0,00E+00	0,00E+00	0,00E+00	0,00E+00

STATUS	SECURITY LEVEL	REGISTRATION NUMBER	REV.	LANG.	PAGE
Approved	Public	ABBG-00317-V01.02-EN	2	en	8/11
© Copyright 2023 ABB. All rights reser	ved.				

Extrapolation Factors

For other products than the Reference product covered by this PEP, the environmental impacts for each phase of the lifecycle are obtained by multiplying the values of the Reference product by the following coefficients:

 * if the coefficient is "1", the impacts of the phase of the life cycle are assimilated to the Reference product, meaning that the impacts are unchanged in comparison to the Reference product

Product name	Manu- facturing	Distri- bution	Installation	Use	End of life	Benefits
2TKA00004974	1,30	1,30	1,00	1,00	1,51	1,30
2TKA00004975	0,88	0,88	1,00	1,00	0,80	0,88
2TKA00004977	0,73	0,73	0,96	2,17	0,56	0,73
2TKA00004978	4,07	4,07	3,05	184,00	4,77	4,07
2TKA00004979	3,93	3,93	2,86	38,33	4,67	3,93
TATUS	SECURITY LEVEL		REGISTRATION NUM	BER	REV. LANG.	. PAGE
pproved	Public		ABBG-00317-V01.02-	EN	2 en	9/11
pproved	Public		ADDG-00317-V01.02-	EIN	en او	9/11

Environmental Impact Indicator Glossary

Impact indicators

Indicator	Description	Distri- bution
Global warming potential (GWP) - total	Indicator of potential global warming caused by emissions to air contributing to the greenhouse effect. The total global warming potential (GWP-total) is the sum of three subcategories of climate change. GWP-total = GWP-fossil + GWP-biogenic + GWP-land use and land use change	kg CO₂ eq.
Ozone depletion (ODP)	Emissions to air that contribute to the destruction of the stratospheric ozone layer	kg CFC-11 eq.
Acidification of soil and water (A)	Acidification of soils and water caused by the release of certain gases to the atmosphere, such as nitrogen oxides and sulphur oxides	H+ eq.
Eutrophication (E)	Indicator of the contribution to eutrophication of water by the enrichment of the aquatic ecosystem with nutritional elements, e.g. industrial or domestic effluents, agriculture, etc. This indicator is divided to three: freshwater, marine and terrestrial.	kg P eq., kg N eq., mole N eq.
Photochemical ozone creation (POCP)	Indicator of emissions of gases that affect the creation of photochemical ozone in the lower atmosphere (smog) because of the rays of the sun.	kg NMVOC eq.
Depletion of abiotic resources – elements (ADPe)	Indicator of the depletion of natural non-fossil resources	kg Sb eq.
Depletion of abiotic resources – fossil fuels (ADPf)	The use of non-renewable fossil resources in an unsustainable way (e.g. from material to waste)	MJ (lower heating value)
Water Deprivation potential (WDP)	Deprivation-weighted water consumption. Assesses the potential of water deprivation, to either humans or ecosystems, building on the assumption that the less water remaining available per area, the more likely another user will be deprived.	m³ e depr.

Resource use indicators

Indicator	Description	Distri- bution
Total use of primary energy	Total use of non-renewable primary energy resources (primary energy and primary energy resources used as raw materials) + Total use of renewable primary energy re-sources (primary energy and primary energy resources used as raw materials)	MJ (lower heating value)

STATUS	SECURITY LEVEL	REGISTRATION NUMBER	REV.	LANG.	PAGE					
Approved	Public	ABBG-00317-V01.02-EN	2	en	10/11					
© Copyright 2023 ABB. All rights reser	© Copyright 2023 ABB. All rights reserved.									

Registration number: **Drafting Rules:** PCR-ed4-EN-2021 09 06 ABBG-00317-V01.02-EN Supplemented by: PSR-0005-ed3-EN-2023 06 06 Verifier accreditation number: Information and reference documents: VH26 www.pep-ecopassport.org Date of issue: 07/2023 Validity period: 5 years 0 Internal External

Independent verification of the declaration and data, in compliance with ISO 14025:2006

The PCR review was conducted by a panel of experts chaired by Julie ORGELET (DDemain)

PEP are compliant with XP C08-100-1:2016 or EN 50693:2019
The elements of the present PEP cannot be compared with elements from another program

Document in compliance with ISO 14025: 2006 "Environmental labels and declarations. Type III environmental declarations"



STATUS	SECURITY LEVEL	REGISTRATION NUMBER	REV.	LANG.	PAGE
Approved	Public	ABBG-00317-V01.02-EN	2	en	11/11